ZANEEN®

MAGIQ 2 CELL KORONA TRIMLESS

| A35569 | | - | - | - | |
|-------------|-------------|-----------|---------|-----------|--|
| base number | Color | Finishes | Finish | Reflector | |
| | Temperature | (Diamond) | Ontions | Ontions | |

 ${\it 1. To \ build \ a \ product \ code \ in \ our \ configurator \ select \ the \ specify \ button \ on}}$ the base model # product page

2. To build a manual product code on this datasheet choose from the options listed below in blue font and add the suffix to the base model #

GENERAL

| Series: Magiq | |
|--------------------------------|--|
| Subseries: Magiq 2 Cell Korona | |
| Brand: Prolicht | |
| Division: Architectural | |
| Mounting Type: Trimless | |
| Mounting Location: Ceiling | |
| Subcategory: Downlight | |

| Division: Architectural |
|---|
| Mounting Type: Trimless |
| Mounting Location: Ceiling |
| Subcategory: Downlight |
| PHYSICAL |
| Shape: Rectangle |
| Length (mm): 70 |
| Length (in): 2 ³ / ₄ |
| Width (mm): 35 |
| Width (in): 1 3/8 |
| Height (mm): 65 |
| Height (in): 2 ⁹ / ₁₆ |
| Ceiling Thickness (mm): 12.5 |
| Ceiling Thickness (in): 1/2 |
| Min. Recessing Depth (mm): 100 |
| Min. Recessing Depth (in): 3 15/16 |
| Light Distribution: Direct |
| Weight (kg): 0.246 |
| Weight (lbs): 0.54 |
| Fixture Finish: SSR / BKV / CWI / CRY / HAB / LAG / UFT / ITA / RUA / RUR / |

MIC / FTG / MYG / TWT / LOD / PUS / FRO / FUP / KIA / POP / BLS / SPG / MEY / GOH / GUM / CHC / COM / ABZ / JAG / OBR / MOS / ROR

Holder Finish: WHI / BLK Fixture Material: Aluminum Die Cast Cut-out Measurements: 82mm / 3 1/4" x 42mm / 1 5/8" Upon Request: Unique Ceiling Thickness

ELECTRICAL

| Lamp Type: LED (Zhaga Standard) |
|---|
| Input Wattage (W): 7.7 |
| Total Output Wattage (W): 6.6 |
| Dimming: Tri-Mode (Non-Dimming and Phase Dimming (120Vac only) and 0-10V Dimming) |
| Driver Included: No |
| Driver Location: Remote |
| Driver Type: Constant Current - Universal |
| Driver Class: Class 2 |
| Input Voltage (V): 120 - 277 |
| Constant Current (MA): 1050 |
| |

| Constant Current (MA). 1000 |
|---|
| LED |
| Number of LEDs: 2 |
| Color Temperature (°K): 2700 / 3000 / 3500 / 4000 |
| Max. Delivered Lumen (lm): 319 / 348 / 356 / 363 |
| Nominal Lumen (lm): 440 / 480 / 490 / 500 |
| CRI: >90 CRI |
| Lamp Life (hrs): 50000 |
| Upon Request: Special Color Temperature |
| OPTICAL |


Reflector°: 8 / 18 / 34

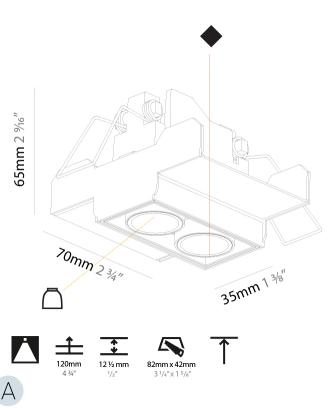
Upon Request: Special Beam Angles

RATINGS AND CERTIFICATIONS

Sartified By in SA Sortified to JUL and FSA-Standard Sww.zaneen.com

| PROJECT | |
|-----------|--|
| TYPE | |
| SPECIFIER | |
| QUANTITY | |
| DATE | |
| | |





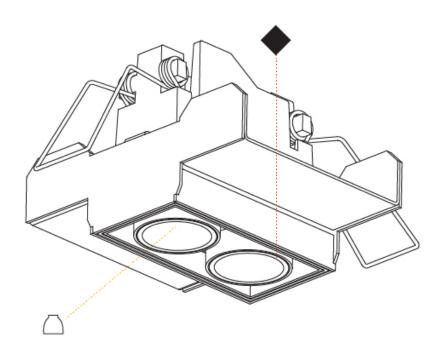
Page 1/6



MAGIQ 2 CELL KORONA TRIMLESS

A35569-

| PROJECT | |
|-----------|--|
| ТҮРЕ | |
| SPECIFIER | |
| QUANTITY | |
| DATE | |





ZANEEN®

MAGIQ 2 CELL TRIMLESS

| Λa | 5 | 61 | 6- |
|-------------|---|----|------|
| A .3 | | DТ | . D- |

base number

| 1.To build a product code in ou | r configurator | select the | specify | button o |
|---------------------------------|----------------|------------|---------|----------|
| the base model # product page | | | | |

2. To build a manual product code on this datasheet choose from the options listed below in blue font and add the suffix to the base model #

GENERAL

| Series: Magiq | |
|----------------------------|--|
| Subseries: Magiq 2 Cell | |
| Brand: Prolicht | |
| Division: Architectural | |
| Mounting Type: Trimless | |
| Mounting Location: Ceiling | |
| Subcategory: Downlight | |

| Brana. Froteine |
|--|
| Division: Architectural |
| Mounting Type: Trimless |
| Mounting Location: Ceiling |
| Subcategory: Downlight |
| PHYSICAL |
| Shape: Rectangle |
| Length (mm): 70 |
| Length (in): $2\frac{3}{4}$ |
| Width (mm): 35 |
| Width (in): 1 3/8 |
| Height (mm): 65 |
| Height (in): 2 % 16 |
| Ceiling Thickness (mm): 12.5 |
| Ceiling Thickness (in): 1/2 |
| Min. Recessing Depth (mm): 100 |
| Min. Recessing Depth (in): 3 ¹⁵ / ₁₆ |
| Light Distribution: Downlight |
| Weight (kg): 0.241 |
| Weight (lbs): 0.53 |
| Fixture Finish: BLK / WHI |
| Fixture Material: Aluminum Die Cast |
| Cut-out Measurements: 82mm/ 3 1/4" x 42mm / 1 5/8" |
| Upon Request: Unique Ceiling Thickness |

ELECTRICAL

| Lamp Type: LED (Zhaga Standard) |
|---|
| Input Wattage (W): 9 |
| Total Output Wattage (W): 8.2 |
| Dimming: Tri-Mode (Non-Dimming and Phase Dimming (120Vac only) and 0-10V Dimming) |
| Driver Included: No |
| Driver Location: Remote |
| Driver Type: Constant Current - Universal |
| Driver Class: Class 2 |
| Input Voltage (V): 120 - 277 |
| Constant Current (MA): 1050 |
| IFD |

LED Number of LEDs: 2 Color Temperature (°K): 2700 / 3000 / 3500 / 4000 Max. Delivered Lumen (lm): 314 / 342 / 350 / 357 Nominal Lumen (lm): 440 / 480 / 490 / 500 CRI: >90 CRI Lamp Life (hrs): 50000 Upon Request: Special Color Temperature

OPTICAL

Reflector°: 8 / 18 / 34 Upon Request: Special Beam Angles

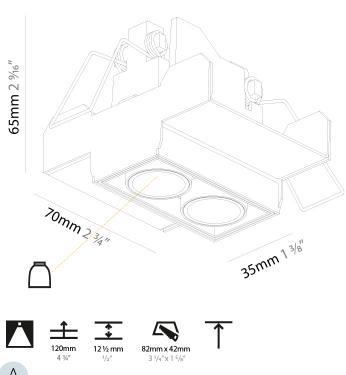
RATINGS AND CERTIFICATIONS

Certified By: CSA Certified to UL and CSA Standards

IP rating: IP20

PROJECT TYPE SPECIFIER QUANTITY DATE



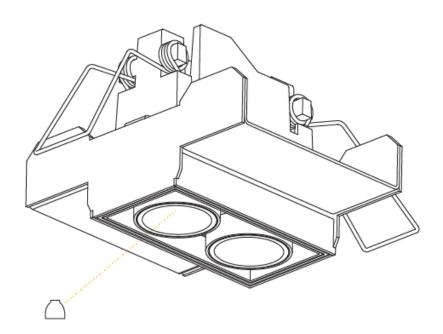




MAGIQ 2 CELL TRIMLESS

A35616-

| PROJECT | | | | |
|-----------|--|--|--|--|
| ГҮРЕ | | | | |
| SPECIFIER | | | | |
| QUANTITY | | | | |
| DATE | | | | |







MAGIQ

COLOR FINISH CHART

| | PROJECT |
|--|-----------|
| | TYPE |
| | SPECIFIER |
| | QUANTITY |
| | DATE |

Fixture Finish



Holder Finish





Digital: Not all screens are calibrated the same, and therefore, colors will appear differently between screens.

Physical: When texture is involved, there will be variations in color, character and tone within a product series and between product families.

Gun Metal: No Gun Metal finish is alike. It combines a mixture of transparent and black color particles which ensures a highly individual effect and no luminaire being identical. Champagne Cream, Copper Mine, Ancient Bronze + Jazz Gold: These finishes have slight fading from specific powder coating production. Each luminaire will slightly vary.





MAGIQ

| | PROJECT |
|--|-----------|
| | TYPE |
| | SPECIFIER |
| | QUANTITY |
| | DATE |
| | |

LEGEND

| 100 | | | | - | 1 1 1 5 1 1 1 1 1 1 1 1 1 1 1 1 1 1 1 1 |
|----------------------|--|----------|--|------------------|--|
| <u></u> | floor-mounted | ¥ | pivotable | ⊛ | special LED (upon request) RGB, RGBW, tunable, gold+, meat+, art+, fashion+ |
| 7 | wall and ceiling: recessed and surface mounted | C | rotating | 0 | warm dim / natural dimming LED |
| \uparrow | ceiling-mounted and wall-mounted | Œ | illuminate tilted | 0 | rechargeable battery powered |
| \rightarrow | wall-mounted | I | color of suspension cable | in the second | fixture with natural vivid LED (upon request) |
| Y | omni-directional light distribution | 1 | length of suspension cable | CRI | color rendering index |
| À | direct light distribution | Δ | reflector degree selection | (K) | color temperature |
| X | direct/indirect light distribution | s s | super spot | (LM) | lumen (luminous flux) |
| Y | indirect light distribution | * | lens | ₩ | efficacy (lumens per watt) |
| | asymmetric light distribution | 8 | lens pack | UGR | Unified Glare Rating (UGR) range from 5-40 |
| $\overline{\Lambda}$ | aura light distribution | 0 | shine ring | * | marine grade (AISI 316 stainless steel) |
| R | round wall or ceiling cut-out | \odot | integrated shine ring with diffuser | 30 | walk on |
| \Box | square wall or ceiling cut-out | | free individual colors 01-29 | ② | drive on |
| 4 | the supplied jig specifies the cutout dimensions | Ĉ | individual colors: 00 (free of charge), 01-25 (extra charge) | DSC | Dark Sky Compliance |
| □ ←,→ | minimum distance (meters) lamp - object | ♦ | luminaire part to be colored (F1) | Ġ | Americans with Disabilities Act (less than 4" off the wall located between 27"-84" from floor) |
| $\hat{\pm}$ | recessed depth | | luminaire part to be colored (F2) | | lamp protected against explosion |
| <u></u> | ceiling thickness in mm | | luminaire part to be colored (F3) | 4 | blown glass using traditional methods by master glass blower |
| 1 | ceiling thickness selection | | luminaire part to be colored (F4) | () | acoustic material |
| | dimmable DP (phase), DV (0-10V), DD (dali), DS (step-dim) | • | luminaire part to be colored (F5) | | protection class I, protection insulation |
| | included or excluded LED driver/transformer/ control gear | • | color of 3-circuit adaptor | | protection class II, protection insulation |
| 8 | separately switchable | \odot | indirect diffuser | | ETL Certified to UL and CSA Standards |
| • | sensor | 0 | direct diffuser | շ (Մ) սո | UL Certified to UL and CSA Standards |
| | remote control | 1 | ball-proof (upon request) | (II) | CSA Certified to UL and CSA Standards |
| 9 | available upon request | O | accessory | Z | Certified for North American Standards |

IP RATING

| IP20 | protected against ingress of solid bodies greater than 12.5mm (finger) |
|------|---|
| IP33 | protected against ingress of solid bodies greater than 2.5mm protected against sprays of water up to 60 degrees from the vertical (rain) |
| IP40 | protected against ingress of solid bodies greater than 1mm (wire) no protection against the ingress of moisture |
| IP43 | protected against ingress of solid bodies greater than 1mm (wire) protected against sprays of water up to 60 degrees from the vertical (rain) |
| IP44 | protected against ingress of solid bodies greater than 1mm (wire) protected against water splashed from all directions |
| IP54 | protected against limited ingress of dust (wet rooms/covered outdoor areas) protected against water splashed from all directions |
| IP65 | protected against ingress of dust protected against jets of water |
| IP66 | protected against ingress of dust protected against powerful jets of water or heavy seas |
| IP67 | protected against ingress of dust protected against immersion of water between 15cm - 1m for 30 minutes |
| IP68 | protected against ingress of dust protected against immersion of water under pressure for long periods |

IK RATING

above the surface)

| IK02 | above the surface) |
|------|---|
| IK03 | protected against 0.35 joules impact (equivalent to 0.25kg mass dropped from 140mm above the surface) |
| IK04 | protected against 0.5 joules impact (equivalent to 0.25kg mass dropped from 200mm above the surface) |
| IK05 | protected against 0.7 joules impact (equivalent to 0.25kg mass dropped from 280mm above the surface) |
| IKO6 | protected against 1 joules impact (equivalent to 0.25kg mass dropped from 400mm above the surface) |
| IK07 | protected against 2 joules impact (equivalent to 0.5kg mass dropped from 400mm above the surface) $$ |
| IK08 | protected against 5 joules impact (equivalent to 1.7kg mass dropped from 300mm above the surface) |
| IK09 | protected against 10 joules impact (equivalent to 5.0kg mass dropped from 200mm above the surface) |

protected against 20 joules impact (equivalent to 5.0kg mass dropped from 400mm above the surface)

protected against 0.14 joules impact (equivalent to 0.25kg mass dropped from 56mm

protected against 0.2 joules impact (equivalent to 0.25kg mass dropped from 80mm